ONLINE BANKING BUSINESS ACCOUNT SWEEPS



INTRODUCTION

The business sweep feature ensures that a certain threshold is maintained in a business checking account by transferring funds between the checking account and a higher interest money market or savings account at the end of each business day. You can set up sweeps in any amount between \$1 and \$100,000, based on your business balances and needs.

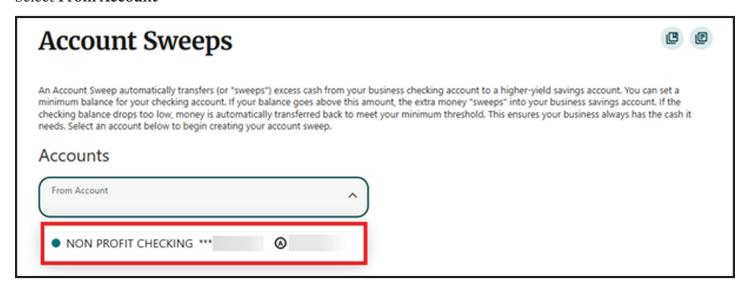
DESKTOP COMPUTER SETUP INSTRUCTIONS

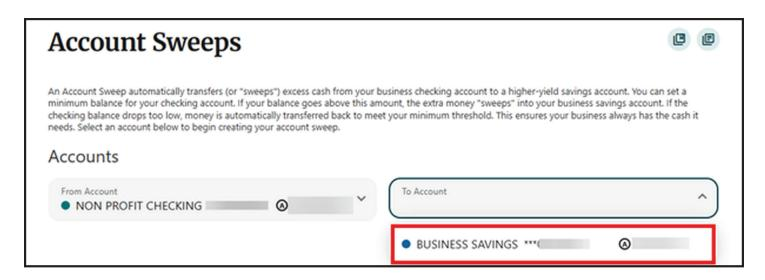
(View instructions for a Mobile Device Setup in a separate document)

On the top menu, hover over Business Services and click Account Sweeps

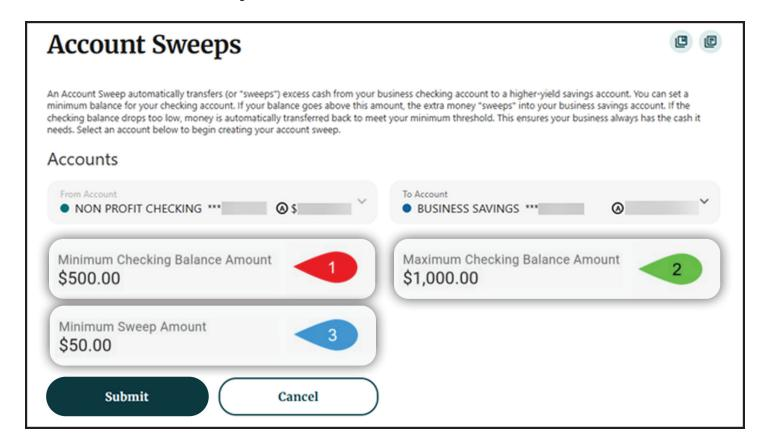


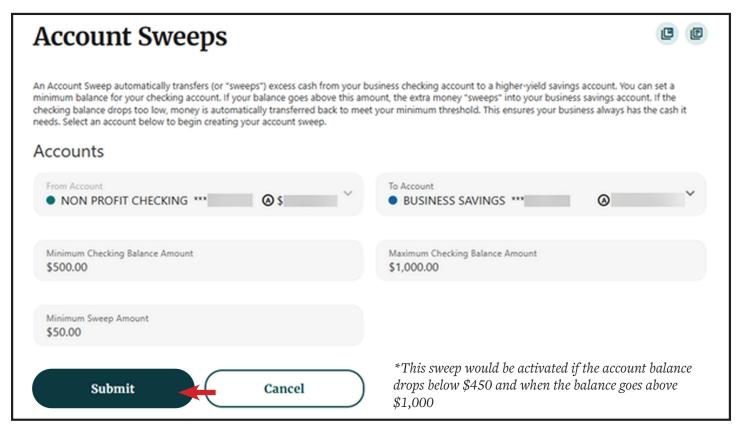
Select From Account



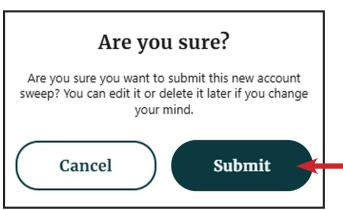


- 1. Fill out the Minimum Checking Balance amount
- 2. Fill out the Maximum Checking Balance Amount
- 3. Fill out the Minimum Sweep Amount





Confirm your Account Sweeps setup and click **Submit**



Your new account sweep is created as an **Existing Sweep**

